

Birches First School Believe, Grow, Succeed

School Closure Home Learning

Year 1 Daily Tasks

Date: 11/05/20

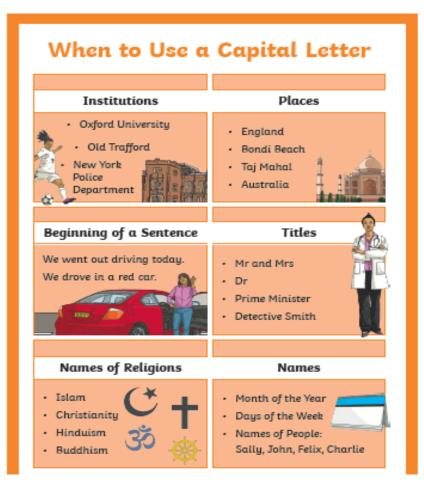
Happy Monday Year One! I hope you all had a lovely weekend and enjoyed the VE Day celebrations!

<u>English</u>

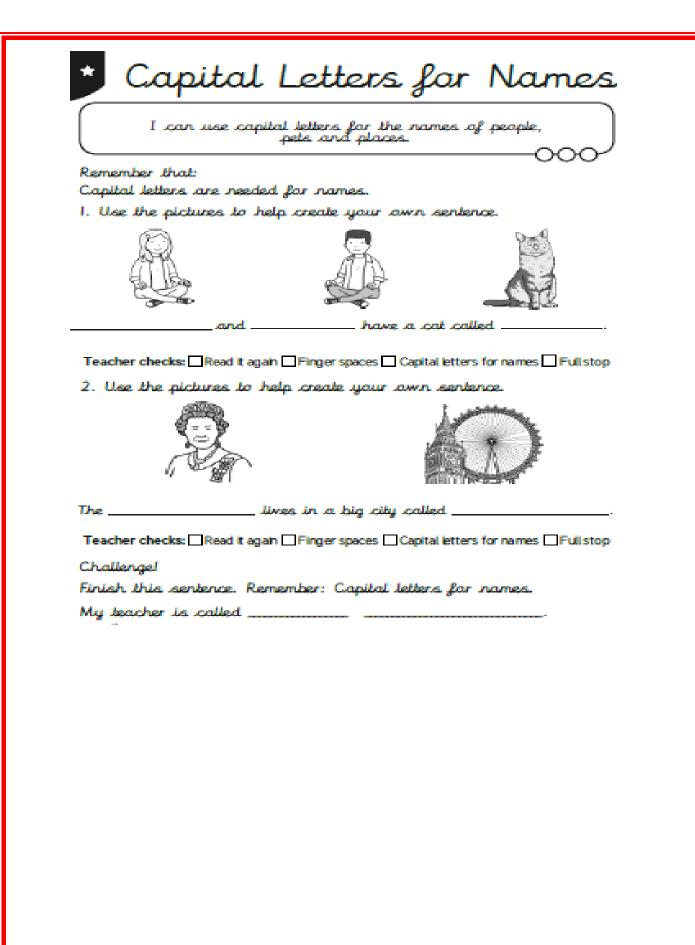
• Please write the date before you start your work.

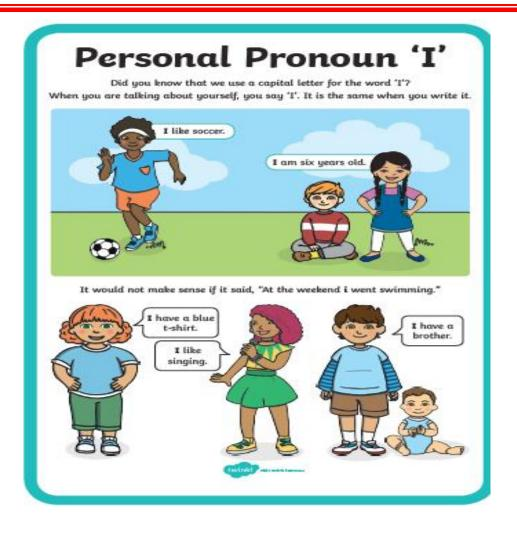
Monday 11th May 2020

Today we are going to be learning about capital letters.



Complete the questions below and write your answers in your books.






Read the following sentences and write each one yourself with a capital letter in the correct place.

- 1. john went to the park with his mummy.
- 2. i played in my garden with my brother and sister.
- 3. mark has fair hair but cara has dark hair.
- 4. on monday, i saw a big dog, when i went for a walk with my daddy.
- 5. last year i went on holiday to london to see buckingham palace.

<u>Reading</u>

Can you read any of the following words?



<u>Challenge</u>

Write a sentence using some of the words above. Remember you will need to use a capital letter at the start of your sentence.

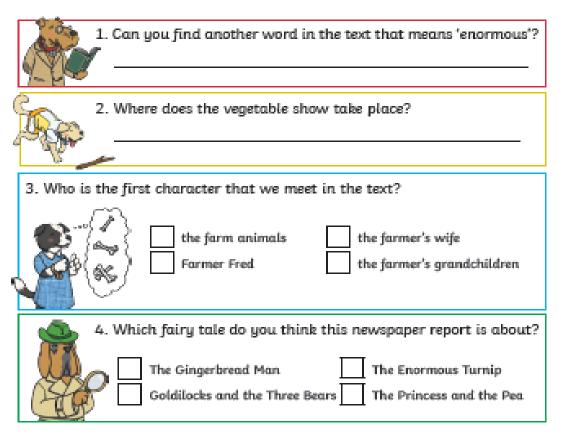
Fairy Tale Times Farmer Grows An Enormous Turnip!

There was a surprise last night at the Fairy Tale town vegetable show. Farmer Fred had brought his enormous turnip to show the

judges and it was the size of a car!

The farmer had planted his turnip in March. He worked hard to feed and water it every day. He was shocked by how big it grew.

The farmer needed the help of his wife and his grandchildren and even some of the farm animals to pull up the turnip. Then they had to move it to the show. Fred used his tractor to pull the turnip.



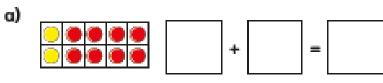
<u>Maths</u>

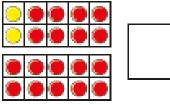
Printing is not required. Answer the questions in your home learning book or you may want to use chalks if you have them and make your own tens frames. Try to be as creative as you can. I would love to see your photographs!

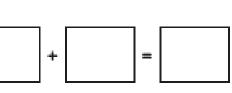


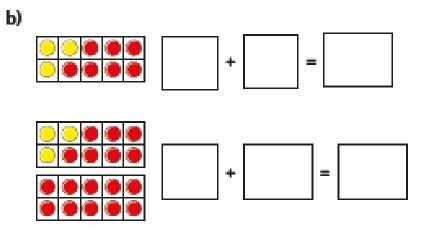
Find and make number bonds

Complete the additions to match the ten frames.





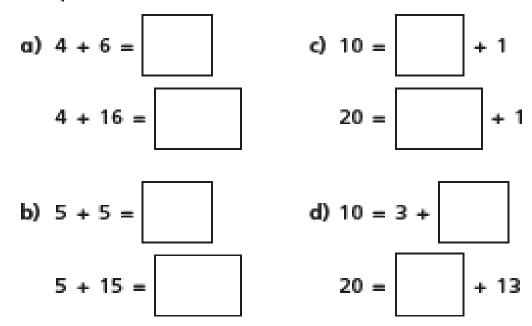




c) What do you notice?

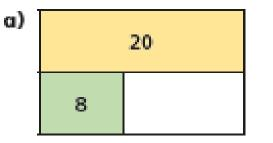


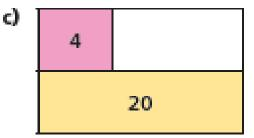
Complete the number bonds.

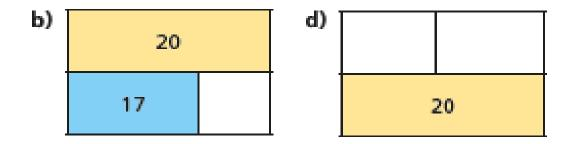


3

Complete the bar models.









Colour all the number bonds to 20

14 + 3	17 + 3	2 + 18	0 + 20	3 + 16	9 + 11	17 + 3	18 + 2	2 + 0
18 + 1	3 + 7	12 + 7	5 + 15	4+8	1 + 19	13 + 5	20 + 0	1 + 15
11 + 8	11 + 9	19 + 1	3 + 17	10 + 0	13 + 7	16 + 2	8 + 12	5 + 5
5+6	4 + 16	19 + 0	10 + 1	2 + 0	14 + 6	17 + 1	11 + 9	11 + 8
12 + 5	12 + 8	18 + 2	15 + 5	4 + 15	16 + 4	10 + 10	15 + 5	13 + 3

Make your own puzzle like this.

Have fun!

Mrs Stubbs

XXX